SILENT 100



Whisper Quiet WC & Bathroom Fans



Optional Features 🗸



Adjustable Timer

After disconnection, the shut off time can be delayed between 1 and 30 minutes. This has a factory-set level of 1 minute.

Intelligent Timer



Operates after a 50 second delay. Thereafter the fan operates automatically. The 'run-on' time is adjustable and can be set to 5, 20 or 30 minutes.



PIR

metres.

Adjustable Humidity Sensor

The level of humidity for the bathroom can be chosen from between 60% and 90% RH. The extract fan will continue to work long enough to reach the selected level.

Automatically starts up when the fan

detects movement at a maximum of 4



Pullcord

Supplied with pullcord override.

SELV

(IP57, Class III) specifically designed to work within the safety area, connected to remote sited transformers supplied as standard (CT-12/14) or with an adjustable timer (CT-12/14H or R).

ORDER CODE	SIL100S	SIL100T	SIL100IT	SIL100HT	SIL100PIR	SIL100SS	SIL100ST	SIL100S12V	SIL100T12V	SIL100P12V	SIL100TP12V	SIL100HTP12V
Pilot Light	•	•	•	•	•			•	•	•	•	•
Airflow Guide Vanes	•	•	•	•	•	•	•	•	•	•	•	•
Sealed For Life Ball Bearings	•	•	•	•	٠	•	•	•	•	٠	•	٠
Silent Elastic Blocks	•	•	•	•	•	٠	•	•	•	•	•	٠
Backdraught Shutter	•	•	•	•	•	•	•	•	•	•	•	•
Adjustable Timer		•		•			•		•		•	•
Intelligent Timer - Operates after 50 seconds			•									
Adjustable Humidity Sensor				•								•
PIR					•							
Pullcord										•	•	•
Silver Finish						•	•					

Numerous Quality Features

Fitted with pilot light, backdraught shutter and airflow guide vanes as standard to improve pressure development and performance, the SILENT range is also available with numerous quality features to include optional timer, humidity sensor, SELV and PIR models.



PIR Detectors

Fan starts up automatically when it detects movement at a maximum of 4 metres.



SELV

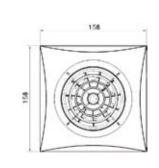
IP57 rated, connected to a CT-12/14, CT-12/14 or H transformer.


Adjustable Timers and Humidity Sensors

Shut off time can be delayed between 1 and 30 minutes. Humidity levels can be chosen from between 60-90% RH.

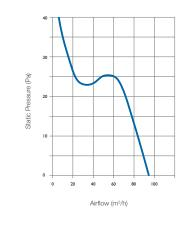


Dimensions (mm) 🗸





Performance Curve 🗸



Performance Data 🗸

MODEL	SILENT 100 230V	SILENT 100 12V	
Speed (r.p.m.)	2400	2320	
Watts (W)	8	13	
Voltage (V) 50Hz	230	12	
Airflow I/s (m³/h)	26 (95)	26 (95)	
dB(A) @ 3m	26.5	26.5	
Weight (Kg)	0.57	0.57	
IP Rating	IP45	IP57	
Ø Duct (mm)	100	100	

Technical Specification 🗸

Product

The SILENT 100 is an innovative domestic axial extract fan designed to offer a low level of noise supplied in a 230V or SELV (12V) format suitable for small rooms and bathrooms. The fan is fitted with a pilot light, backdraught shutter and airflow guide vanes as standard.

Applications

The SILENT 100 can be wall or ceiling mounted to meet the Building Regulations - Part F (England), Scottish Building Regulations Section 3 and Part K (Northern Ireland). The fan will ventilate domestic small rooms and bathrooms.

Performance

MODEL	SILENT 100 230V	SILENT 100 12V	
Speed (r.p.m.)	2400	2320	
Watts (W)	8	13	
Voltage (V) 50Hz	230	12	
Airflow I/s (m ³ /h)	26 (95)	26 (95)	
dB(A) @ 3m	26.5	26.5	
Weight (Kg)	0.57	0.57	
IP Rating	IP45	IP57	
Ø Duct (mm)	100	100	

Installation

Full installation guide is enclosed with all products; or sent separately in advance - if required.

Motor

Is a 230V 50Hz or a 12V 50Hz A/C motor, which is assembled on silent elastic blocks and fitted with ball bearings for enhanced working life.

Fan The impeller is axial flow type.

Servicing / Maintenance

The extract fan only requires periodical cleaning using a cloth impregnated with a soft detergent.

Guarantee

The SILENT 100 is covered by a 5 year warranty.

Compliance

CE

Related Information V

Description	Page Number(s)			
SILENT Range Introduction	77			
Domestic Ancillaries	136-141			
Wiring Diagrams	154			

Options & Ancillaries 🗸

Description	Code(s)
Standard Wall Kit	1RDEFWAK100
Ø100 Flexible Hose Ducting	1RDFLEX100X3M
Fixed Louvre Grille	1RDGRILL100
Window Kit	SILWIK100